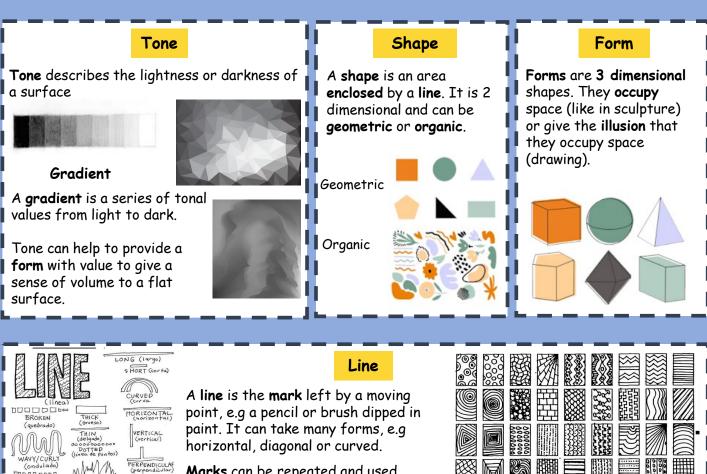
Formal Elements

The foundations for creating Graphic Design

READ.



PERPENDICULAF (perpendicular) MMM My ZIG-ZAG JAGGED (zig-zag) PARALLEL (paralelas) (vertical) DIAGONAL (diago nal) GË 2 (espiral) TAPERED ED adas) ina en punto conicol

Marks can be repeated and used


together to create patterns in order to give tone and texture to your work.

Lines can be expressive and gestural.

00000		日期						
			田田		8888 8888			
		0000000						
222222	*****							
			Terrar al			222222	0000	
				1000 B				

Typography

Typography is the art of arranging letters in a way that makes the copy legible, clear, and visually appealing to the reader



Baseline - The invisible bottom line which characters sit on

Meanline - The middle line that is at the top most lowercase letters

Cap Height - The distance from the baseline to the top of uppercase letters

Ascender - The part of a character that extends above the meanline

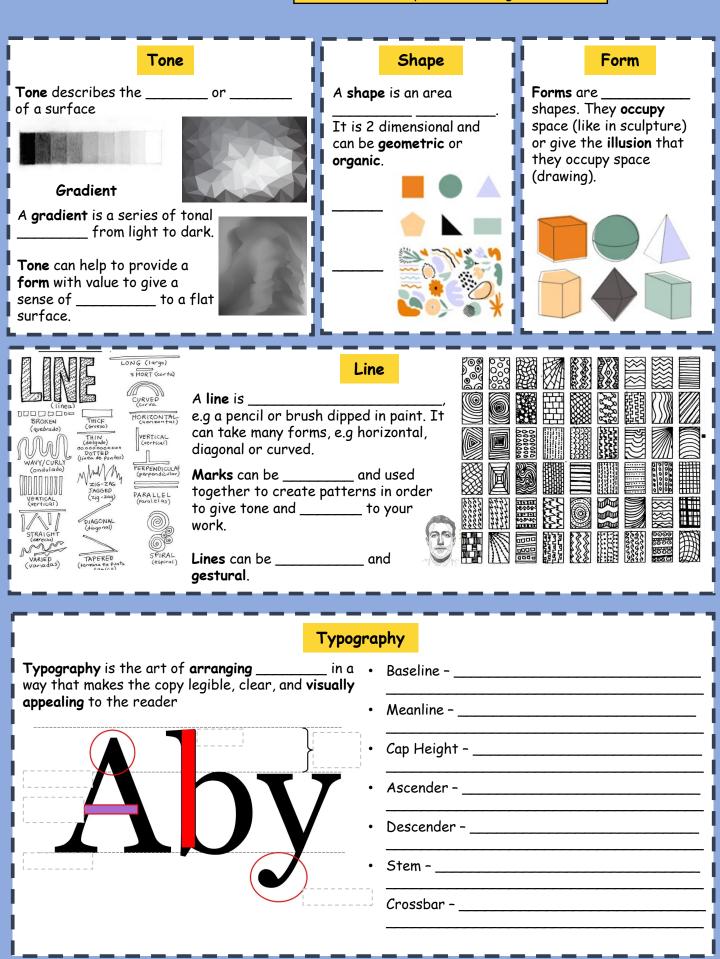
Descender - The part of a character that extends below the baseline, such as the bottom stroke of a 'g'

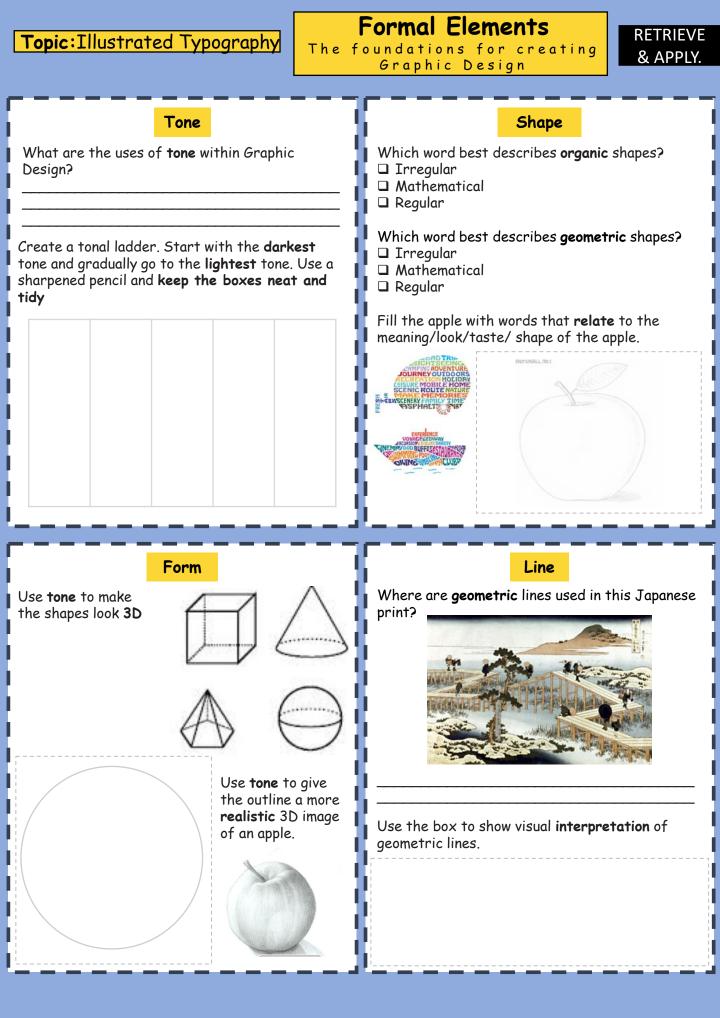
Stem - the stem is often the main 'body' of a letter. The vertical line of a 'B' and the primary diagonal line of a 'V'

Descender Crossbar - Bars are horizontal or diagonal lines of a letter, also know as arms, and are open on at least one side, 'E' or 'T'

Formal Elements

The foundations for creating Graphic Design RECALL.





Formal Elements

The foundations for creating Graphic Design



Street art

When street artists leave their name in the urban environment this is called a **TAG**. Many street artist sign there name like this along side other graffiti imagery.

Task - Design your name in STREET ART TYPOGRAPHY

- > This must be inspired by 'Graffiti / Street Art' and artists and designers
- > It must incorporate all of the basic formal elements of Graphic Design.

